

Q4 2022

Carl K. Arnet, CEO Knut R. Sæthre, CFO Lin G. Espey, COO

28 February 2023



Disclaimer



This Presentation has been produced by BW Energy Limited exclusively for information purposes. This presentation may not be redistributed, in whole or in part, to any other person.

This document contains certain forward-looking statements relating to the business, financial performance and results of BW Energy and/or the industry in which it operates. Forward-looking statements concern future circumstances and results and other statements that are not historical facts, sometimes identified by the words "believes", expects", "predicts", "intends", "projects", "plans", "estimates", "aims", "foresees", "anticipates", "targets", and similar expressions. The forward-looking statements contained in this Presentation, including assumptions, opinions and views of BW Energy or cited from third party sources are solely opinions and forecasts which are subject to risks, uncertainties and other factors that may cause actual events to differ materially from any anticipated development. None of BW Energy or any of its parent or subsidiary undertakings or any such person's officers or employees provides any assurance that the assumptions underlying such forward-looking statements are free from errors nor does any of them accept any responsibility for the future accuracy of the opinions expressed in this Presentation or the actual occurrence of the forecasted developments. BW Energy assumes no obligation, except as required by law, to update any forward-looking statements or to conform these forward-looking statements to our actual results.

No representation or warranty (express or implied) is made as to, and no reliance should be placed on, any information, including projections, estimates, targets and opinions, contained herein, and no liability whatsoever is accepted as to any errors, omissions or misstatements contained herein, and, accordingly, neither BW Energy nor any of its parent or subsidiary undertakings or any such person's officers or employees accepts any liability whatsoever arising directly or indirectly from the use of this document. Actual experience may differ, and those differences may be material.

By attending this Presentation you acknowledge that you will be solely responsible for your own assessment of the market and the market position of BW Energy and that you will conduct your own analysis and be solely responsible for forming your own view of the potential future performance of the businesses of BW Energy. This presentation must be read in conjunction with the recent Financial Information and the disclosures therein.

This announcement is not an offer for sale or purchase of securities in the United States or any other country. The securities referred to herein have not been registered under the U.S. Securities Act of 1933, as amended (the "U.S. Securities Act"), and may not be sold in the United States absent registration or pursuant to an exemption from registration under the U.S. Securities Act. BW Energy has not registered and does not intend to register its securities in the United States or to conduct a public offering of its securities in the United States. Any offer for sale or purchase of securities will be made by means of an offer document that may be obtained by certain qualified investors from BW Energy. Copies of this Presentation are not being made and may not be distributed or sent into the United States, Canada, Australia, Japan or any other jurisdiction in which such distribution would be unlawful or would require registration or other measures.

In any EEA Member State that has implemented Regulation (EU) 2017/1129 of the European Parliament and of the Council of 14 June 2017 on the prospectus to be published when securities are offered to the public or admitted to trading on a regulated market (together with any applicable implementing measures in any member State, the "Prospectus Regulation"), this communication is only addressed to and is only directed at qualified investors in that Member State within the meaning of the Prospectus Regulation.

This Presentation is only directed at (a) persons who are outside the United Kingdom; or (b) investment professionals within the meaning of Article 19 of the Financial Services and Markets Act 2000 (Financial Promotion) Order 2005 (the "Order"); or (c) persons falling within Article 49(2)(a) to (d) of the Order; or (d) persons to whom any invitation or inducement to engage in investment activity can be communicated in circumstances where Section 21(1) of the Financial Services and Markets Act 2000 does not apply.

Highlights



Hibiscus / Ruche development on track for first oil in Q1 2023 BW MaBoMo and subsea pipeline installation completed

Progressing towards closing of Golfinho transactions

Maturing Kudu asset with 3D seismic survey

- Q4 2022 EBITDA of USD 21.8 million and USD 154.2 million for the full year
- Q4 net loss of USD 8.0 million and USD
 45.0 million profit for the full year
- One lifting in the quarter to BW Energy of 680,000 barrels with a lifting price of USD 73 per barrel
- Strong operational cashflow and balance sheet with cash position of USD 210 million
- Planned first oil from Maromba revised to H2 2026

Zero-harm objective for people and environment





Minimizing impact to environment



Working for local society



Sound governance

- No recorded lost time incidents in 2022
- No environmental incidents in 2022
- Environmental and sustainability action plan established for the Dussafu asset
 - Critical habitat assessments
 - Biodiversity and invasive species management plans
 - Flaring reduction plan

70-80%

from redeployment of existing FPSO¹ vs. newbuild

1) FPSO BW Adolo case study based on ${\rm CO_2}$ emission tied to steel consumption and operations

Reserves update



Net Dussafu Reserves & Resources (MMBBLS)

Catamany		31 Dec 2022			
Category	1P	2P	3P		
Reserves	47.8	70.7	91.1		
	1C	2C	3C		
Contingentresources	14.0	28.5	50.2		

	31 Dec 2021				
11	P	2P	3P		
52	.6	73.8	96.5		
10	C	2C	3C		
12	.1	27.9	49.1		

 Dussafu reserve update reflecting mainly adjustment for annual production of 3.9 million barrels

Net Maromba Reserves & Resources (MMBBLS)

Catagory	30 Apr 2022			
Category	1P	2P	3P	
Reserves	71.3	100.1	132.2	
	1C	2C	3C	
Contingentresources	25.2	38.7	63.7	

31 Dec 2020 ¹					
1C	2C	3C			
66.9	93.1	124.7			
1C	2C	3C			
29.6	45.7	71.2			

 Maromba previous Contingent Development Pending moved to Reserves category

Net Kudu Contingent Resources (BCF)

Catamani	30 Jun 2022		
Category	1C	2C	3C
Contingent resources - development pending	543.0	968.8	1,855.4
Contingent resources - development on hold	96.0	173.3	275.3



Dussafu

Production at Dussafu



- Q4 gross production 883,000 barrels, equal to ~9,600 bbls/day
 - OPEX at USD ~40 per barrel reflecting the lower production
 - One lifting with realised price USD 73 per barrel
- Increase to gas lift capacity underway
 - New compressor lifted onboard the FPSO in December
 - Installation work is ongoing
 - Commissioning and start-up set to commence immediately after first oil from Hibiscus / Ruche



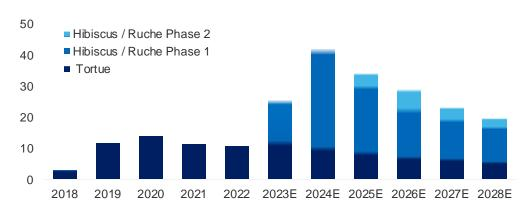
New gas lift compressor lifted on board BW Adolo

Dussafu production forecast



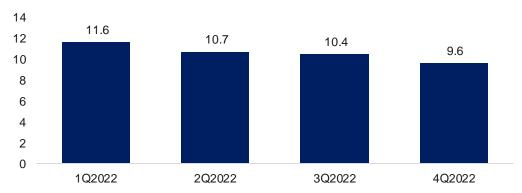
Gross production profile

kbbls/day



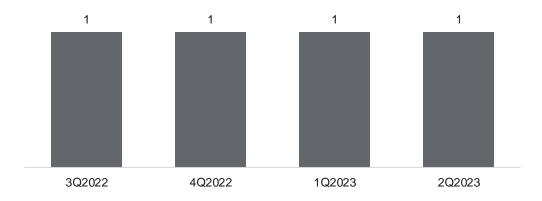
Quarterly gross production

kbbls/day



- 2022 production of 3.9 million barrels
- 2022 OPEX at USD ~36 per barrel
- Next lifting expected in March 2023
- 2023 production expected in the range of 8 to 10 million barrels with OPEX of USD 20 to 25 per barrel

Quarterly lifting schedule to BW Energy:



BW MaBoMo and subsea pipeline installed on field



- BW MaBoMo production facility installed on field in October and is being prepared for Hibiscus / Ruche operations
- 20 km subsea pipeline to the BW Adolo FPSO installed in October
- Flexible pipeline and riser-installation finalised first week of January
- FPSO is being prepared to receive oil
- Strong project HSE performance with zero LTIs

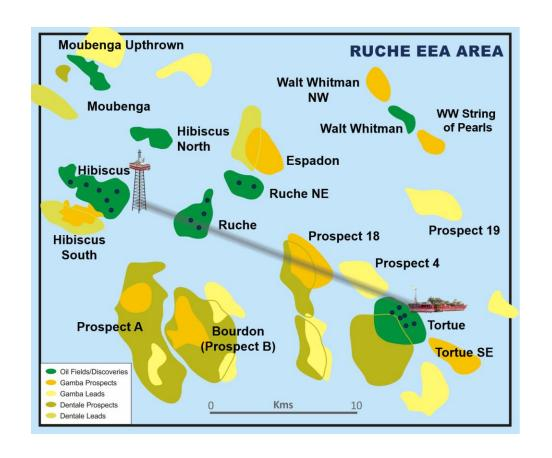


BW MaBoMo and Borr Norve on site in Gabon

On track for first oil at end Q1 2023



- Drilling operations started early January
 - The first production well, DHIBM-3H, targets the Gamba sandstone reservoir on the Hibiscus field
 - Drilled and cemented all six conductors
- Campaign targeting four Hibiscus Gamba and two Ruche Gamba wells
 - Rig-contract for four firm + four option wells
 - The six initial planned wells are expected to add ~30,000 bbls/day of production
- Gross CAPEX expected USD ~450 million
 - Capex below original FID budget of USD 490 million gross and first oil in line with original timeline
- Evaluation of next drilling targets ongoing



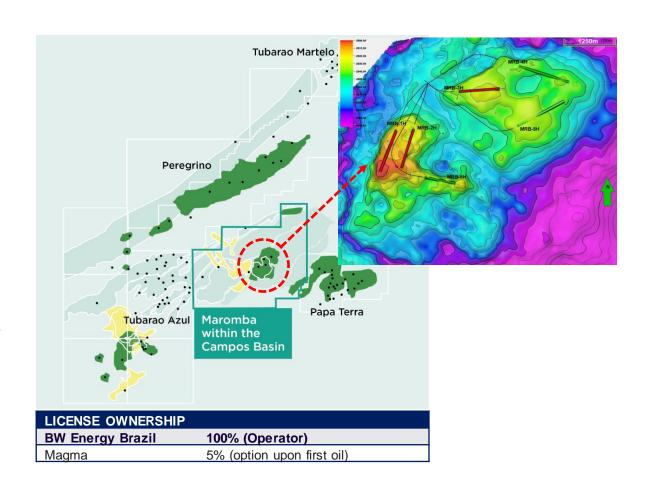


Maromba

Unlocking material production in Campos Basin



- Project remains robust meeting investment criteria
 - Further cost optimisation ongoing in the prevailing highinflation environment
 - Finalising contracts for long lead items
- Final investment decision subject to completion of project financing activities
 - Ongoing discussions related to financing of FPSO refurbishment
- Planned first oil revised to H2 2026
 - Expected peak annual oil production of 30-40,000 bbls/day






Kudu

Major milestone reached in Kudu power off-take negotiations



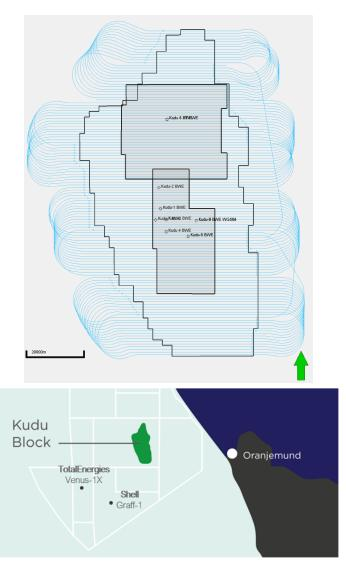
- Engagement Protocol signed with NamPower
 - Covers project feasibility process
 - Term sheet for future power purchase agreement, to be finally negotiated
- Widespread stakeholder support for Kudu project in Namibia
 - Including political and regulatory bodies
- Seeking to expand commercial base through agreements with additional private off-takers of gas and power
- Focus on completing seismic, geological and geotechnical studies



3D seismic survey ongoing

BW ENERGY

- Acquisition of new ~5,000 sq. km 3D seismic to further enhance the depositional model, additional reservoir presence, and identify potential upside targets
- Will provide better data to support ongoing FEED work program and potential future farm-in discussions
- Recent entry by Chevron and oil and gas discoveries made by TotalEnergies and Shell show increased interest in major hydrocarbon play offshore southern Namibia



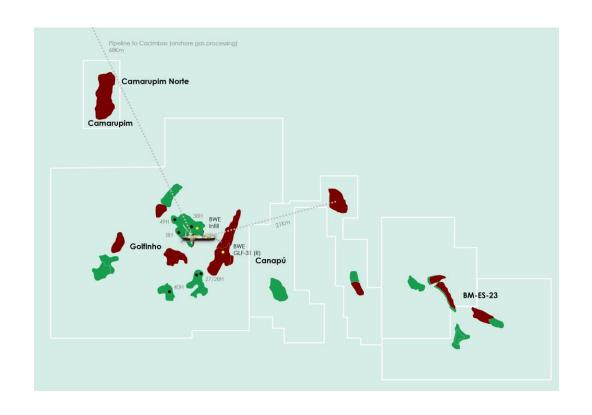


Golfinho

Progressing Golfinho transactions in Brazil



- Takeover of 100% operated working interest in Golfinho and Camarupim clusters, 65% in Brigadeiro (BM-ES-23) and FPSO Cidade de Vitoria
 - Approved as deep-water class A operator by ANP
 - Build-up of local organization and operational preparedness
- Closing is subject to waiver of CPs and restart of field production after FPSO upgrades required by ANP
- Expected to add production of ~9 kbbls/day from closing
 - 38 million boe¹ of proven recoverable resources
 - 0.7 Tcf1 of recoverable gas accumulations for potential future development





Q4 Financials

Income Statement – Q4 2022



USD million	Q4 2022	Q3 2022	Change	
Operating revenue	64.6	83.5	(18.8)	
Gain/Loss from oil derivatives	(5.6)	11.9	(17.5)	 Unrealised loss due to oil price curve
Operating expenses	(37.3)	(33.9)	(3.4)	
EBITDA	21.8	61.5	(39.7)	
Depreciation	(8.2)	(8.3)	0.1	 EBITDA decreased due to lower realised oil price
Depreciation - ROU	(6.5)	(6.7)	0.2	EBITE A GOODGOOG GOO TO TOUROGG ON PIN
Amortisation	(1.1)	(1.1)	0.0	
Other expenses	(15.8)	(16.1)	0.3	
Operating profit/(loss)	6.0	45.4	(39.4)	
Interest income	1.2	0.3	0.9	
Interest expense	(2.6)	-	(2.6)	 Increase in interest expense due to RBL
Lease liability interest expense	(3.7)	(3.7)	0.0	moreage in interest expenses and to TEE
Other financial items	(0.7)	1.3	(2.0)	
Net financial income/(expense)	(5.8)	(2.1)	(3.7)	
Profit/(loss) before tax	0.2	43.3	(43.1)	
Income tax expense	(8.1)	(9.5)	1.4	
Net profit/(loss) for the period	(8.0)	33.8	(41.7)	

Income Statement – FY 2022

$^{\mathrm{B}}$	BW ENERGY
-----------------	-----------

USD million	2022	2021
Operating revenue	297.5	271.5
Gain/Loss from oil derivatives	(19.9)	-
Operating expenses	(123.4)	(124.2)
EBITDA	154.3	147.2
D 100	(00.5)	(0.4.0)
Depreciation	(28.5)	(31.8)
Depreciation - ROU	(27.4)	(29.7)
Amortisation	(4.2)	(0.6)
Impairment	-	13.3
Other expenses	(60.1)	(48.8)
Operating profit/(loss)	94.1	98.4
Interest income	1.7	0.7
Interest expense	(0.5)	0.0
Lease liability interest expense	(14.4)	(12.5)
Other financial items	2.9	2.1
Net financial income/(expense)	(10.3)	(9.6)
Profit/(loss) before tax	83.8	88.8
	()	
Income tax expense	(38.8)	(36.8)
Net profit/(loss) for the period	45.0	52.0

Balance Sheet



ASSETS (USD million)	Q4 2022	Q3 2022	Change
Property and other equipment	1.0	0.8	0.2
Right-of-use assets	209.8	212.8	(3.0)
E&P tangible assets	531.8	468.1	63.7
Intangible assets	212.4	198.4	14.0
Other non-current assets	9.8	10.1	(0.3)
Total non-current assets	964.8	890.2	74.6
Inventories	11.5	35.5	(24.0)
Trade receivables and other current assets	18.1	30.1	(11.9)
Cash and cash equivalents	210.8	186.5	24.3
Total current assets	240.5	252.0	(11.6)
TOTAL ASSETS	1,205.3	1,142.3	63.1

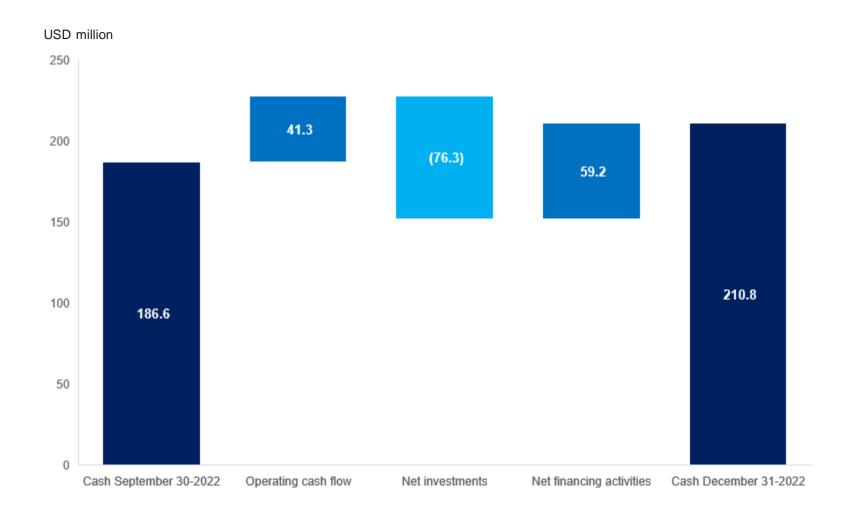
Mainly related to the Ruche/Hibiscus development

EQUITY AND LIABILITIES Q4 2022 Q3 2022 Change Shareholders' equity 615.3 623.0 (7.6)**Total equity** 615.3 623.0 (7.6)Interest-bearing debt 164.9 94.1 70.8 Deferred tax liabilities 9.3 8.5 0.8 Asset retirement obligations 13.4 14.8 (1.5)Other long-term liabilities 33.6 50.3 (16.7)Long-term lease liabilities 187.2 191.4 (4.2)Derivatives - Long-term 1.4 1.4 Total non-current liabilities 409.8 359.2 50.5 Trade and other payables 106.3 90.4 16.0 Short-term lease liabilities 68.8 65.2 3.6 Tax liabilities 0.9 0.8 0.0 4.2 3.6 0.6 Derivatives - Short-term **Total current liabilities** 180.2 160.1 20.1 **Total liabilities** 590.0 519.3 70.7 TOTAL EQUITY AND LIABILITIES 1,205.3 1,142.3 63.1

Additional draw down on the RBL

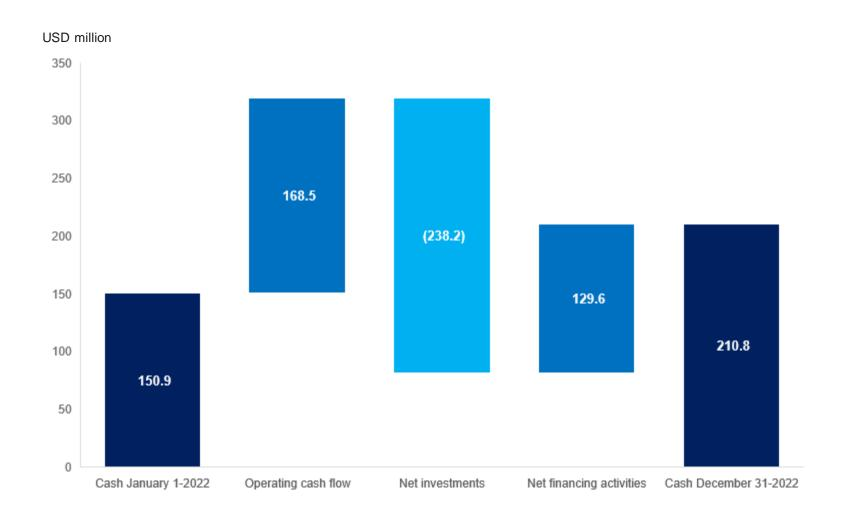
Q4 2022 cash flow





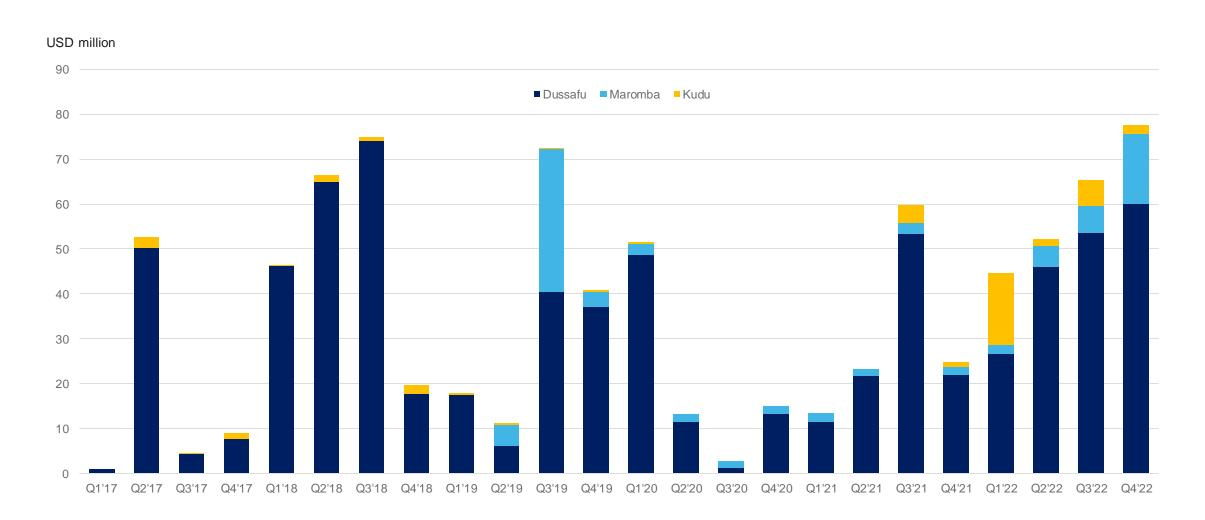
Full year 2022 cash flow





Investment in assets





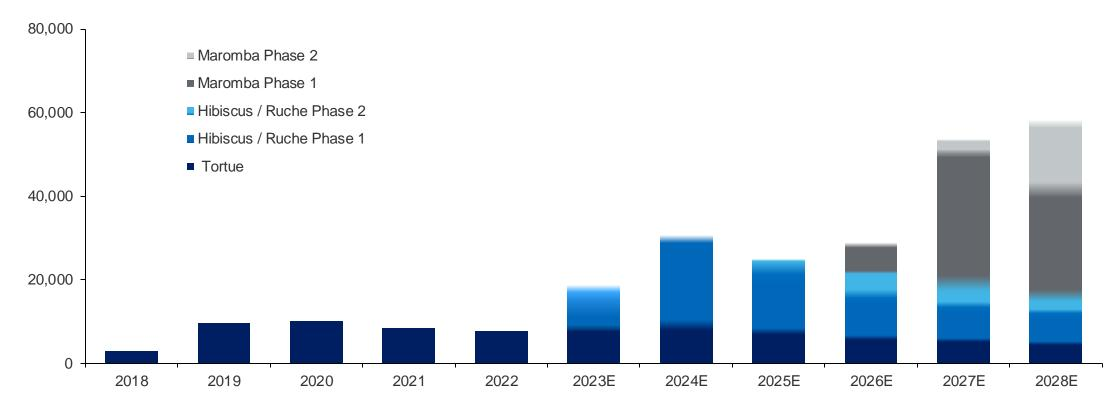


Summary

Production outlook



Net production estimate bbls/day¹



73.5% WI in the Dussafu licence 95.0% WI in the Maromba licence

Strategic priorities and value levers



Production and exploration

- Optimising Dussafu output, including new gas lift capacity
- 3D seismic to assess Kudu potential

Development

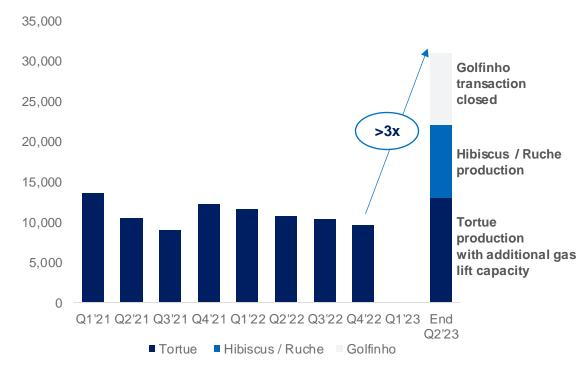
- Bring Hibiscus / Ruche to first oil at end of Q1 2023
- Finalise Maromba financing
- Engagement Protocol in place with local power company for Kudu gas to power project

Corporate

- Year-end cash position of USD 210 million
- Complete Golfinho acquisition
- Ensure operational cash flow to fund new projects and future shareholder returns
- Maintain strong balance sheet and liquidity supported by RBL
- Intention to pay dividend of up to 50% of net profit with Dussafu and Maromba in full operation

Step-change in production ahead

Gross production bbls/day¹



¹⁾ Reported production through Q4 2022, management estimates for end of Q2 2023

Q&A

